Corporate Factsheet



A member of **UEM Group**

At a Glance















Who We Are

UEM Edgenta is the region's leading Asset Management and Infrastructure Solutions company. We have established our expertise in Healthcare Support and Property & Facility Solutions together with Infrastructure Services covering, but not limited to, Expressways and Rail, including project management & engineering design capabilities via Asset Consultancy.

Today, we have embarked on a vision towards Edgenta of the Future, where we are determined to become a technology-enabled solutions company with a focus on healthcare by 2025; a fundamental shift towards a highly sustainable and future-proof business model.

The adoption of technology and mechanisation in all aspects of our business will be our key differentiator in industries we operate in, where our focus on digital healthcare will be able to provide the market with convenient access to primary healthcare services.

Our Business Presence



Core Sectors



Healthcare Support



Infrastructure Services



Property & Facility Solutions



Asset Consultancy

Key Awards

FROST 🕉 SULLIVAN

Malaysia Facilities Management Company of the Year 2015 | 2016 | 2017 | 2018 | 2019 | 2020



Leadership in Energy and Environment Design (LEED) For Sultanah Maliha Hospital, Langkawi LEED v4 Gold Hospital 1 2020

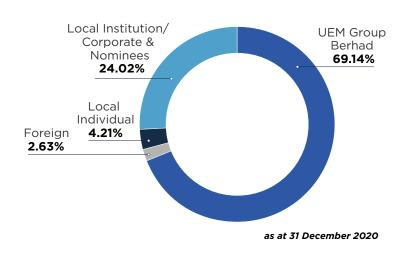


Australasian Fleet Management Association AfMA Fleet Safety Award 2020



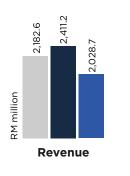
Singapore National Environment Agency Enhanced Clean Mark Accreditation Scheme (Gold) Award 2015 | 2016 | 2017 | 2018 | 2019 | 2020

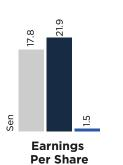
Shareholding Structure



Financial Highlights 3 Years

(2018 - 2020)







325.

266.5

RM million

Total Assets

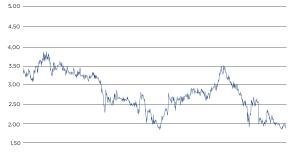
Stock Information

Stock Name: **Edgenta (1368)** Sector: **Trading/Services** 52 weeks share price range (RM/Share): **1.84 - 2.95** No. of outstanding shares: **831, 624, 030** Share price (RM/share): **1.91**

as at 31 December 2020

Stock Price Chart

5 years stock performance



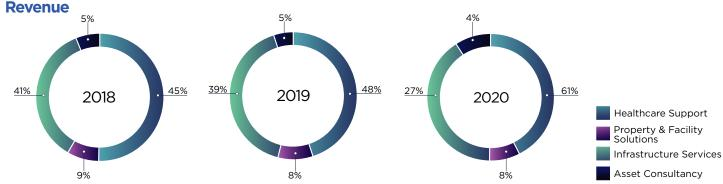
^{1.00 2/16 4/16 6/16 8/16 12/16 2/16 4/17 6/17 8/17 10/17 1/18 4/18 6/18 8/16 10/18 2/19 4/19 6/19 8/19 10/19 12/19 2/20 4/20 6/20 8/20 10/20}

Source: Capital IQ

2018 2019

2020





Ъ

245.0

Profit

Before Tax

1.89

Net Assets

Per Share

<u>6</u>

46.9

80

198.5

RM million

