# **Corporate Factsheet**



### At a Glance









ONE OF THE REGION'S LARGEST ASSET MANAGEMENT & INFRASTRUCTURE SOLUTIONS GROUP ASSET OF



COMBINED

IN ASSET MANAGEMENT & **INFRASTRUCTURE** SOLUTIONS RM2.9 BILLION





## **Profile**

UEM Edgenta is the region's leading Asset Management & Infrastructure Solutions company. We are listed on Bursa Malaysia (KLSE: EDGENTA) with a clear vision to Optimise Assets and Improve Lives. We promise the Edgenta Way of delivering quality services to our clients by going beyond standards and offering technology-based solutions as a promise of efficiency, anchored upon a mindset to ensure safety across our operations for the benefit of all our stakeholders.

Our expertise covers Healthcare Support and Property & Facility Solutions within our Asset Management segment, and Infrastructure Services, along with Asset Consultancy within Infrastructure Solutions.

We offer our clients a full suite of services throughout their asset life cycle, which includes consultancy, procurement and construction planning, operations and maintenance, as well as optimisation, rehabilitation and upgrades.

UEM Edgenta is currently present in Malaysia, Singapore, Indonesia, Taiwan, India and the United Arab Emirates.

**Asset Life Cycle** 



# **Offerings & Sectors**

#### **3 Offerings**



Consultancy



Services



Solutions

#### **Core Sectors**



Healthcare Support



Property & Facility



Infrastructure Services

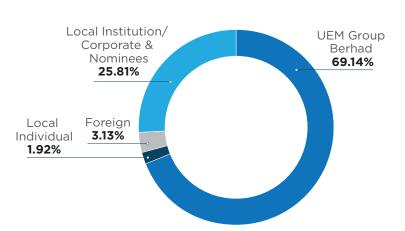


**Our Business Presence** 

We operate in 6 countries spanning across Asia and the Middle East.

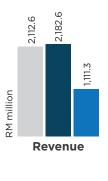


# **Shareholding Structure**



#### as at 31 October 2019

# **Financial Highlights 3 Years** (2017-2019)

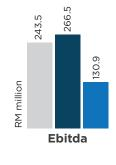


8.

**Earnings** 

**Per Share** 

15.0







,839.9

# **Stock Information**

Stock Name: Edgenta (1368) Sector: Trading/Services

52 weeks share price range (RM/Share): 2.48 - 3.52

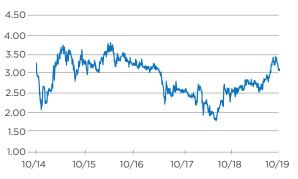
No. of outstanding shares: 831, 624, 030

Share price (RM/share): 3.19

as at 31 October 2019

# **Stock Price Chart**

5 years stock performance



Source: Capital IQ

